

# 2018 STOCK ASSESSMENT OF ATLANTIC STRIPED BASS

M Celestino February 2019

#### **Assessment Team**



- Michael Celestino, New Jersey Division of Fish and Wildlife, Stock Assessment Subcommittee Chair
- Nicole Lengyel, Rhode Island Division of Marine Fisheries, Technical Committee Chair
- Dr. Stuart Welsh, West Virginia University, Tagging Subcommittee Chair
- Gail Wippelhauser, Maine Department of Marine Resources
- Kevin Sullivan, New Hampshire Department of Fish and Game
- Dr. Gary Nelson, Massachusetts Division of Marine Fisheries
- Justin Davis, Connecticut Department of Energy and Environmental Protection, Marine Fisheries
- Kurt Gottschall, Connecticut Department of Energy and Environmental Protection, Marine Fisheries
- Jessica Best, New York Department of Environmental Conservation, Marine Resources
- Carol Hoffman, New York Department of Environmental Conservation, Marine Resources
- Brendon Harrison, New Jersey Division of Fish and Wildlife
- Michael Kaufmann, Pennsylvania Department of Conservation and Natural Resources
- Ian Park, Delaware Division of Fish and Wildlife

- Dr. Hank Liao, Old Dominion University
- Angela Giuliano, Maryland Department of Natural Resources
- Dr. Alexei Sharov, Maryland Department of Natural Resources
- Beth Versak, Maryland Department of Natural Resources
- Ellen Cosby, Potomac River Fisheries Commission
- Alex Aspinwall, Virginia Marine Resources Commission
- Chris Bonzek, Virginia Institute of Marine Science
- Charlton Godwin, North Carolina Department of Natural Resources
- Jeremy McCargo, North Carolina Department of Natural Resources
- Gary Shepherd, National Marine Fisheries Service,
   Northeast Fisheries Science Center
- Dr. John Sweka, U.S. Fish and Wildlife Service
- Steve Minkkinen, U.S. Fish and Wildlife Service
- Dr. Wilson Laney, U.S. Fish and Wildlife Service
- Josh Newhard, U.S. Fish and Wildlife Service
- Dr. Katie Drew, ASMFC Senior Stock Assessment Scientist
- Max Appelman, ASMFC Fishery Management Plan Coordinator

# **Data Changes for Benchmark**



- Calibrated recreational MRIP data
- Plus group extended from age 13+ to 15+
- Fleets reduced from 3 to 2
- Commercial dead discards: from raw tags to smoothed and adjusted tags (& MRIP releases)
- Index changes:

Composite YOY (MD & VA) ChesMMAP Trawl (new)

MRIP (age composition) NEFSC Trawl (eliminated)

CT Trawl (age composition) VA Pound Net (eliminated)

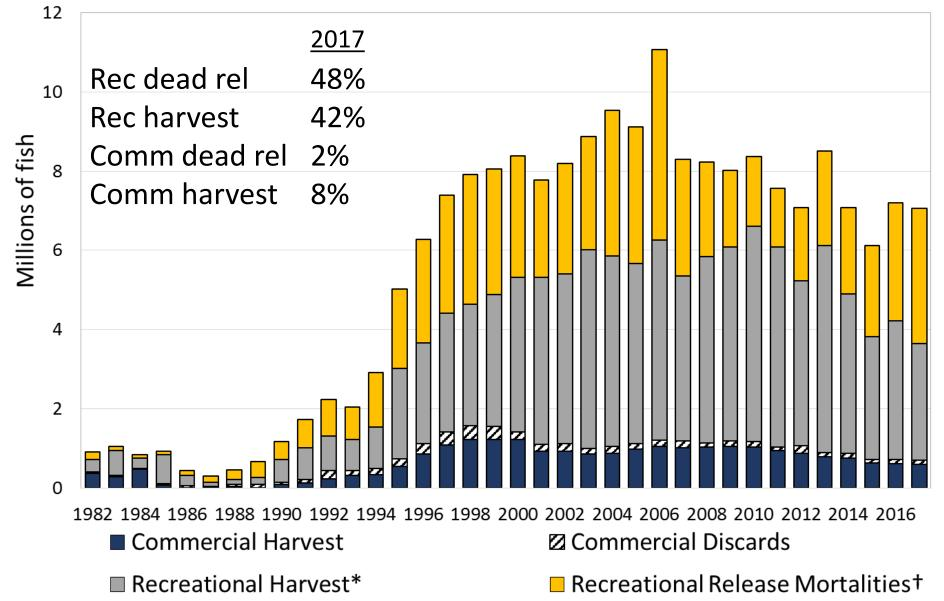
DE 30' Trawl (new)

- Updated female maturity ogive
- Scale and otolith ages used
- Terminal year = 2017



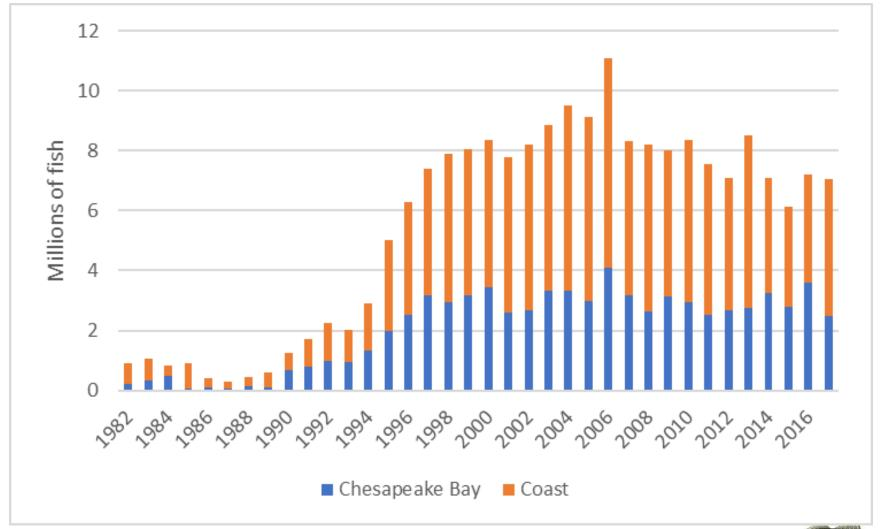
## Coastwide Total Removals





# **Total Removals By 'Fleet'**





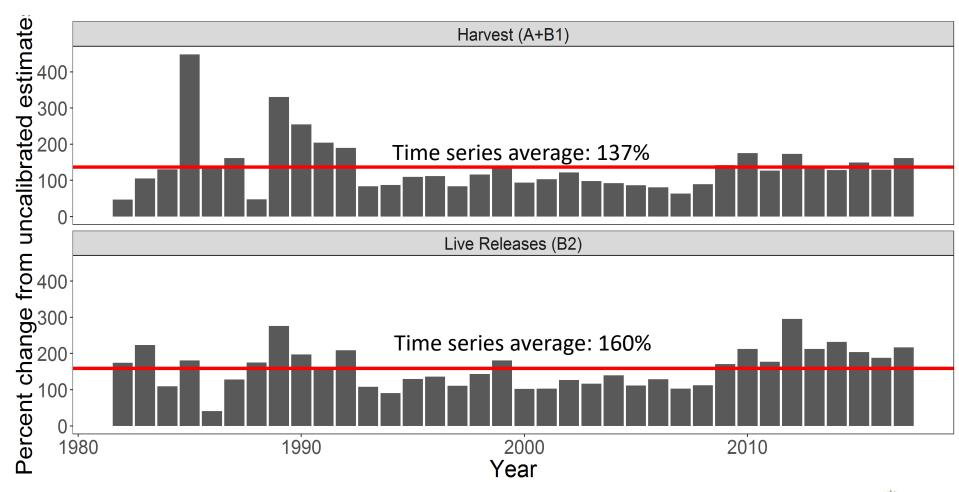




# State trends in Recreational Harvest and Release Numbers

### **MRIP Calibration Comparisons**

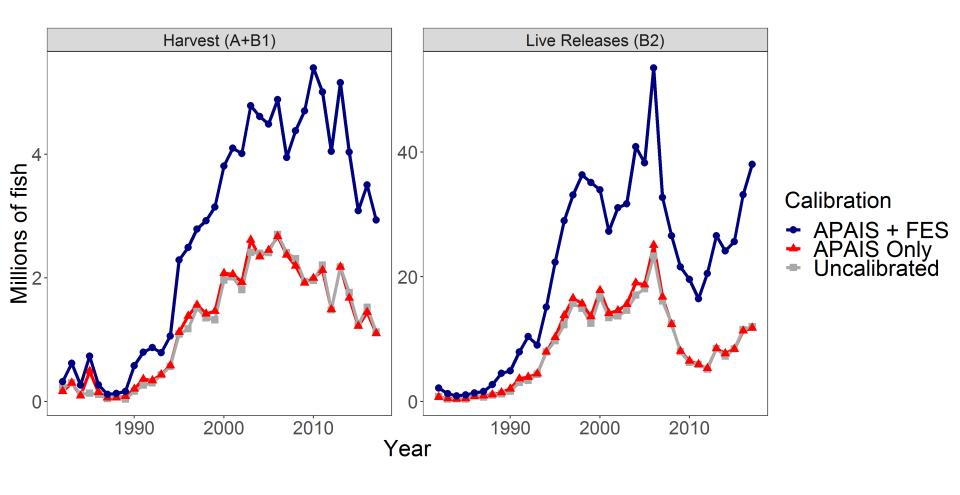






# **Catch Comparisons**

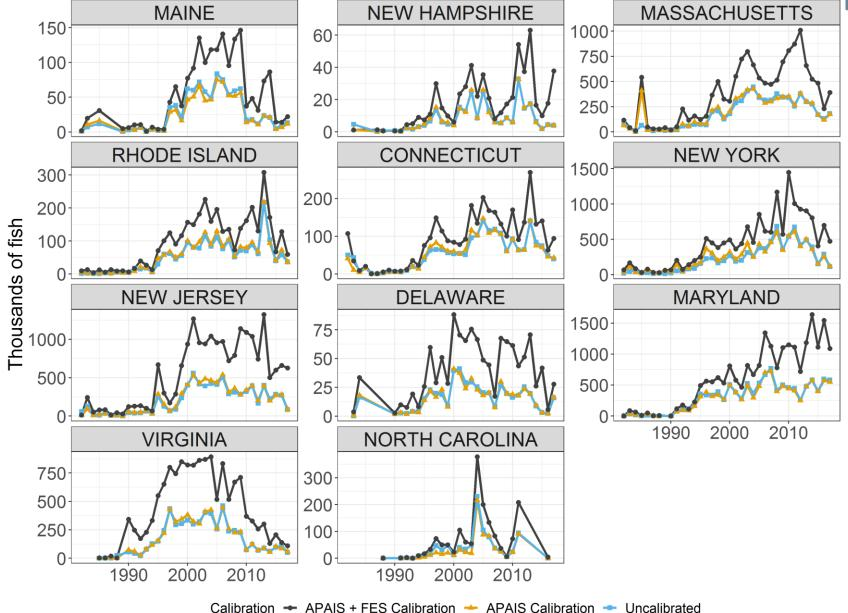






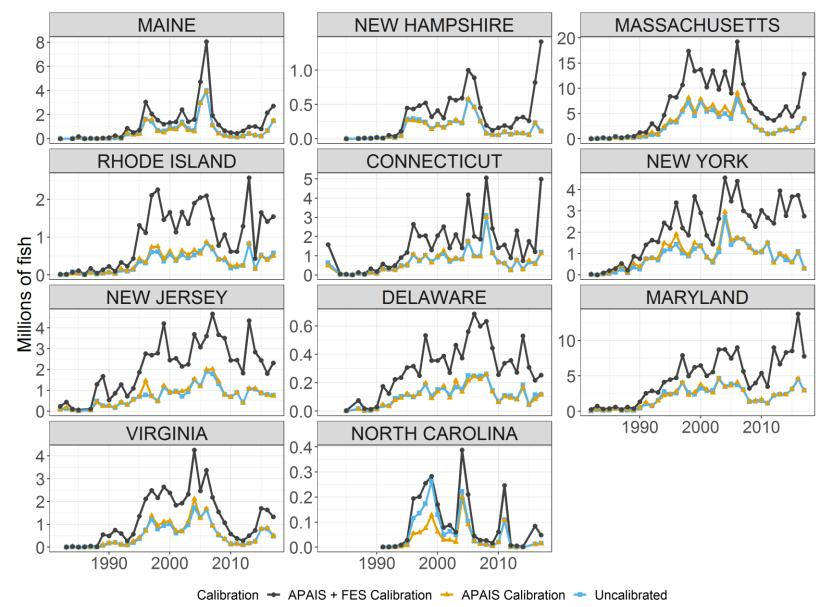
### Recreational harvest by state





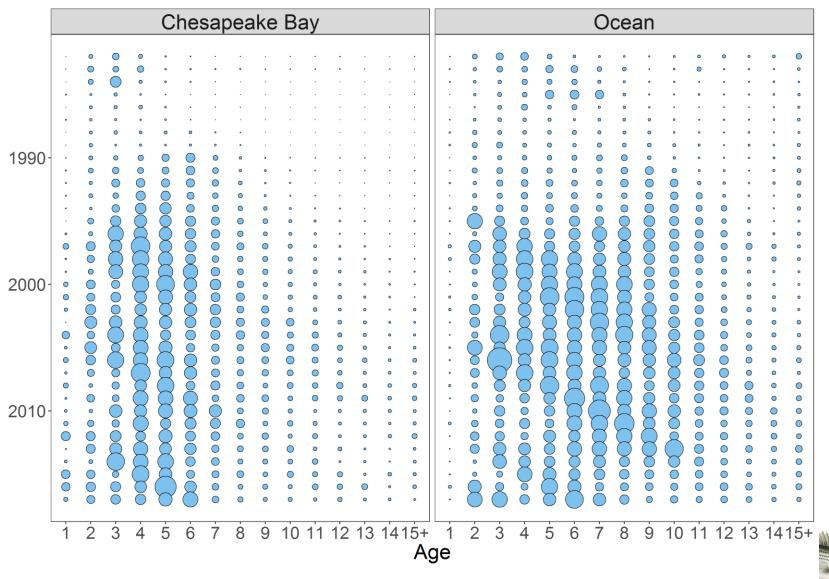
### Recreational live releases by state





# **Catch composition**





Millions of fish 0.0 ○ 0.5 ○



# YOY, Age-1, Age Aggregate, and Age Composition Surveys

#### Overview



#### Index changes:

Composite YOY (MD & VA)

MRIP (age composition)

CT Trawl (age composition)

DE 30' Trawl (new)

ChesMMAP Trawl (new)

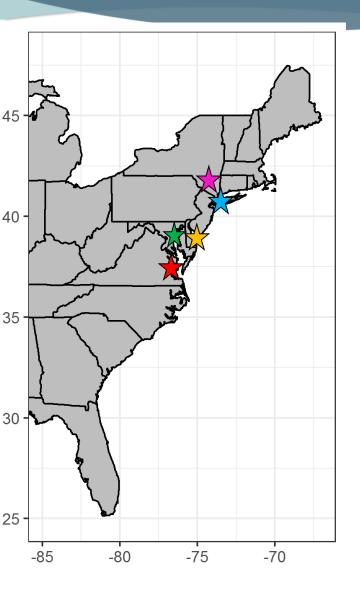
**NEFSC Trawl (eliminated)** 

VA Pound Net (eliminated)



#### **Indices**



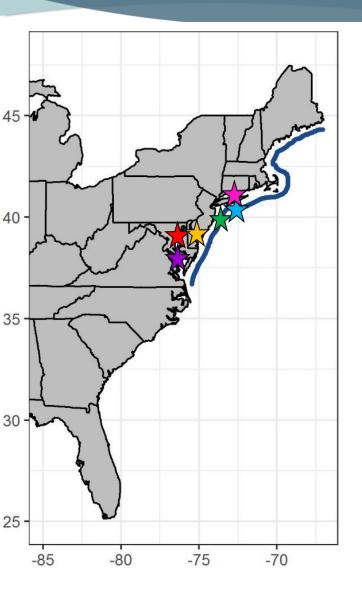


#### **Recruitment Indices**

- NY Hudson River YOY Index
- NY W. Long Island Age 1 Index
- NJ DE River YOY Index
- ★ MD YOY and Age-1 indices
- ★ VA YOY Index

#### **Indices**





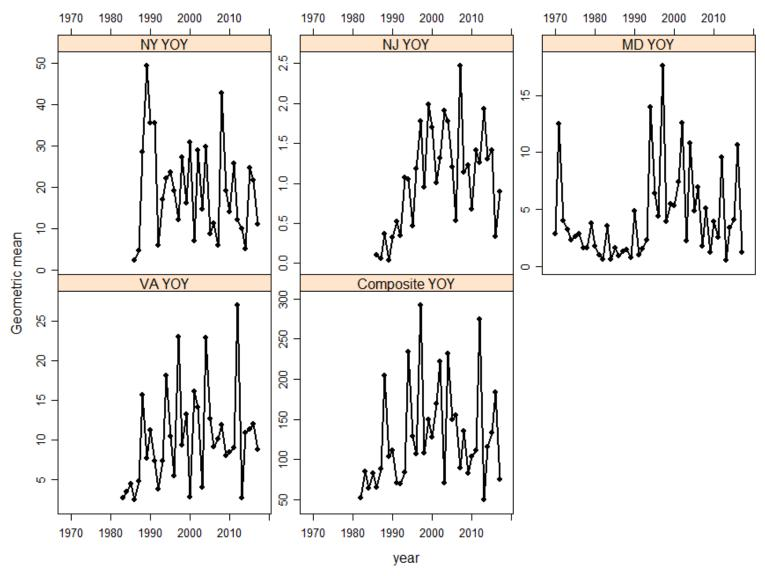
#### Age 1+ Indices

- MRIP CPUE (VA ME)
- CT Long Island Sound Trawl Survey
- X NY Ocean Haul Seine
- ★ NJ Ocean Trawl
- DE Bay Trawl, DE Bay Electrofishing Survey
- ★ MD Gillnet Survey
- **★** ChesMMAP



#### YOY

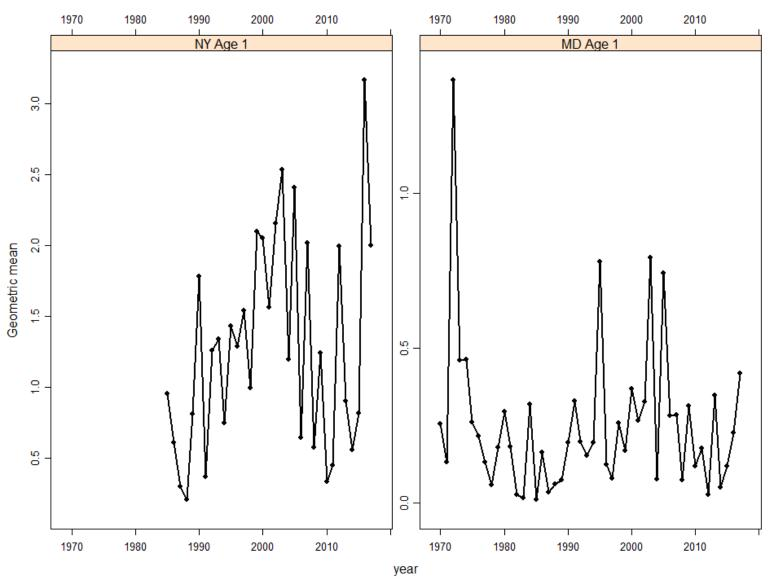






## Age 1

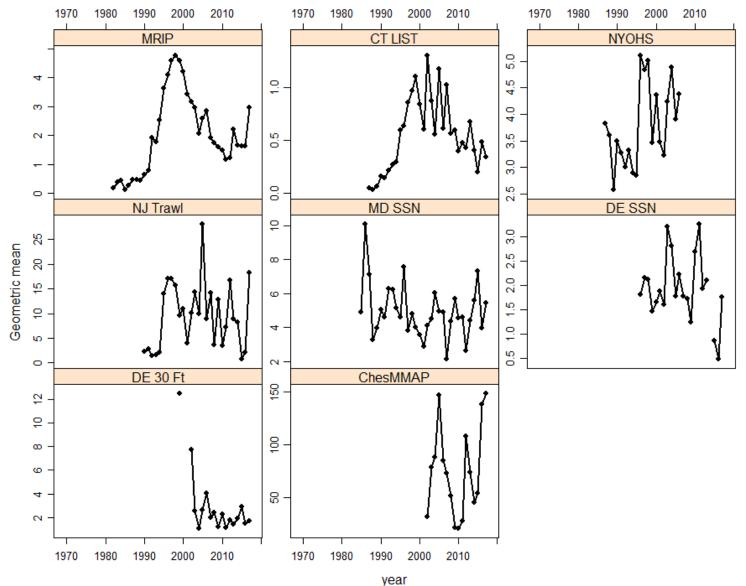






# Age Composition surveys









### Statistical Catch At Age Modeling

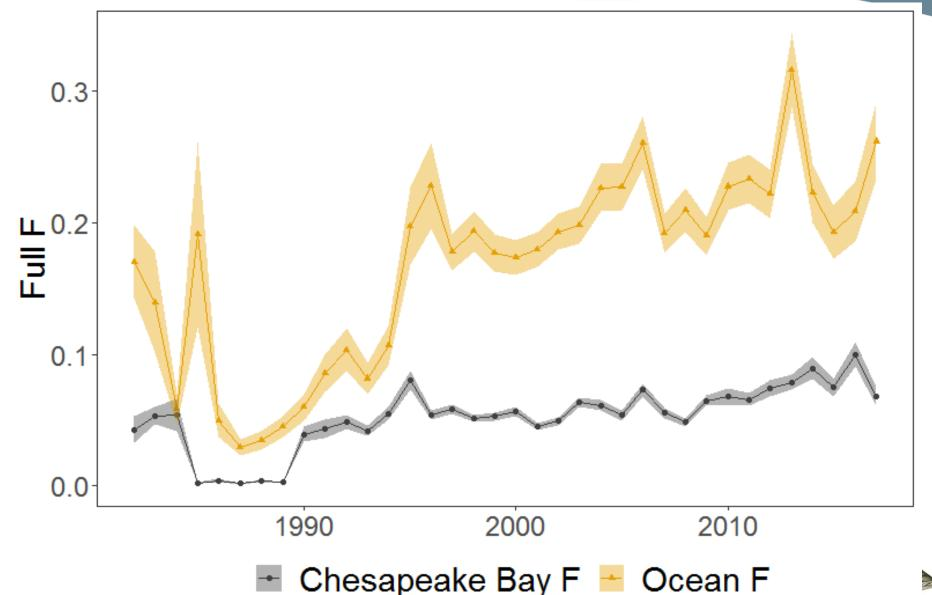
#### Statistical Catch-At-Age Model



- Forward projecting statistical catch-at-age model
  - Age-1 abundance (recruitment) in each year
  - Fully-recruited F in each year
  - Catch selectivity in 4 regulatory periods
  - Catchability coefficients for all indices
  - Selectivity for each survey with age composition data
- Data are split into two "Fleets" based on regions
  - Chesapeake Bay & Coast
  - Improved selectivity fits
  - Provided partial F for each fleet

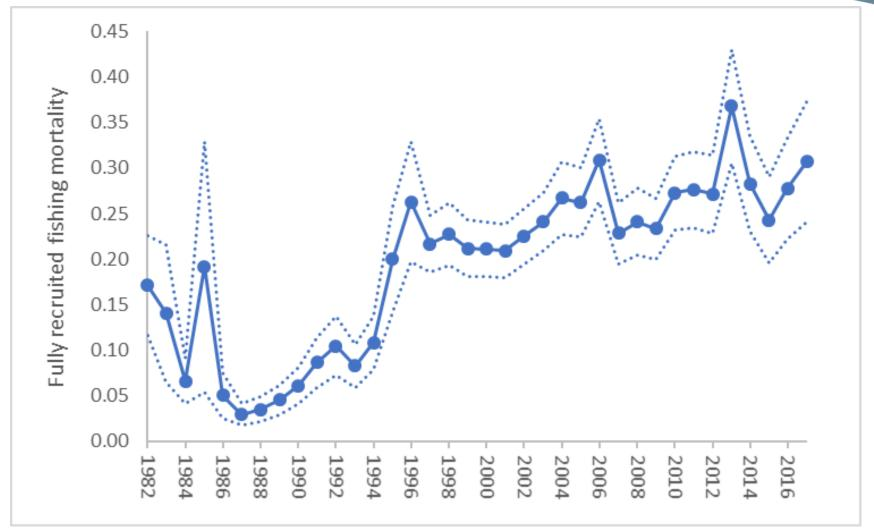
# Fully-recruited F (±1 SD) by 'Fleet'





# Fully recruited F (±95% CI)

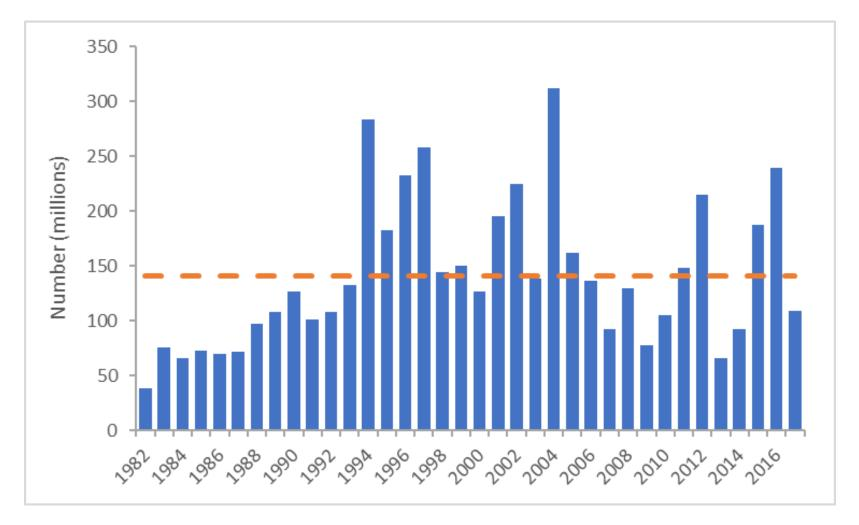






#### Recruitment

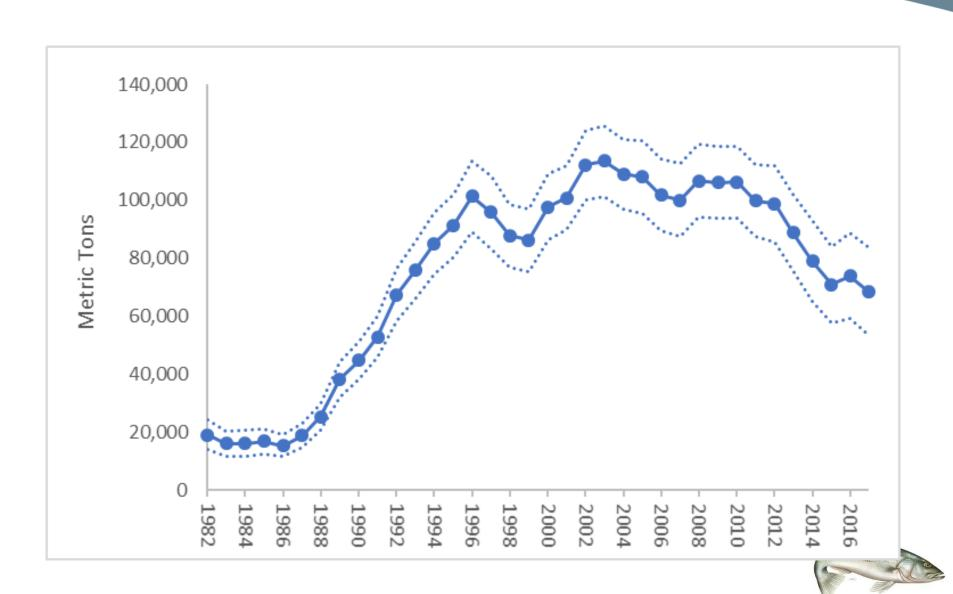






#### Female Spawning Stock biomass (±95% CI) 🛭



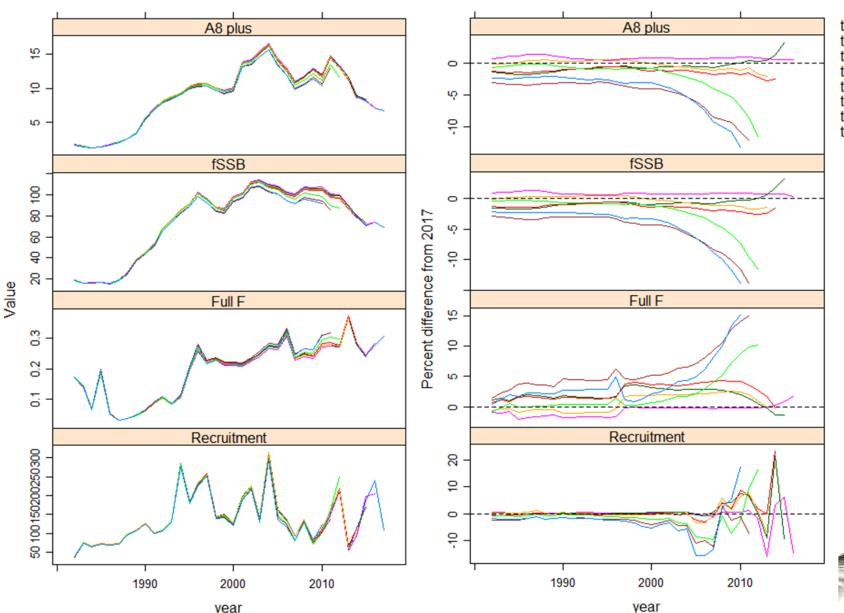




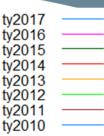
# Retrospective

# **Retrospective Analysis**





year



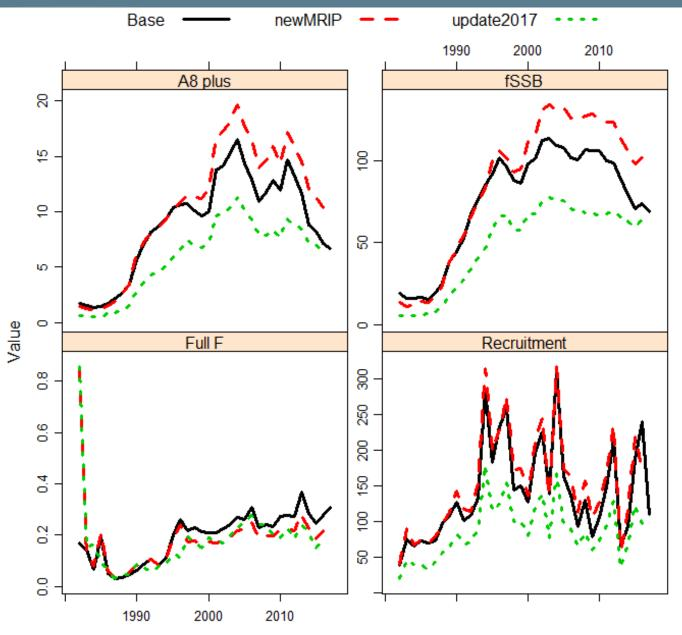




# **Sensitivity Runs**

#### **Continuity & Bridge Building Run Comparisons**





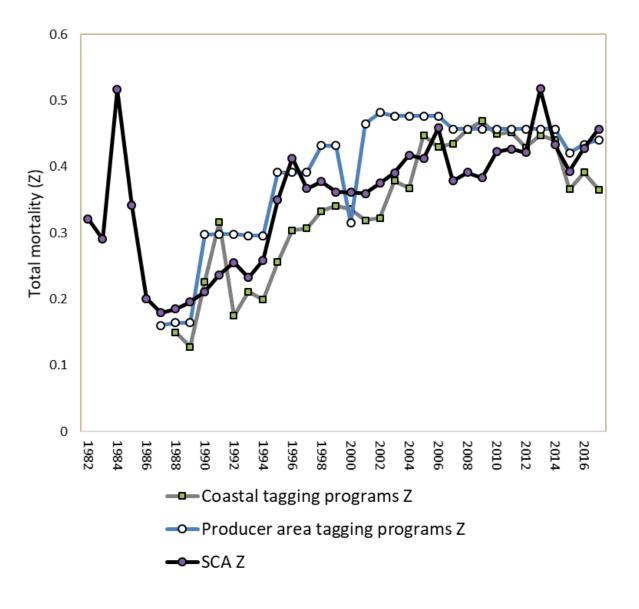




# SCA vs Tag Comparison of Total Mortality

# **Total Instantaneous Mortality**









#### **Reference Points**

#### **BRPs Board Guidance**



- TC explored model-based and empirical BRPs
- Model-based did not provide realistic SSB targets and thresholds
  - $\rightarrow$ TC only put forward empirical BRPs (based on SSB<sub>1995</sub> and SSB<sub>1993</sub>)
- Current model is not stock-specific, but it can provide regional-specific F guidance (Bay vs. coast)
  - → TC would need guidance on balance of F between regions

#### **Reference Points**

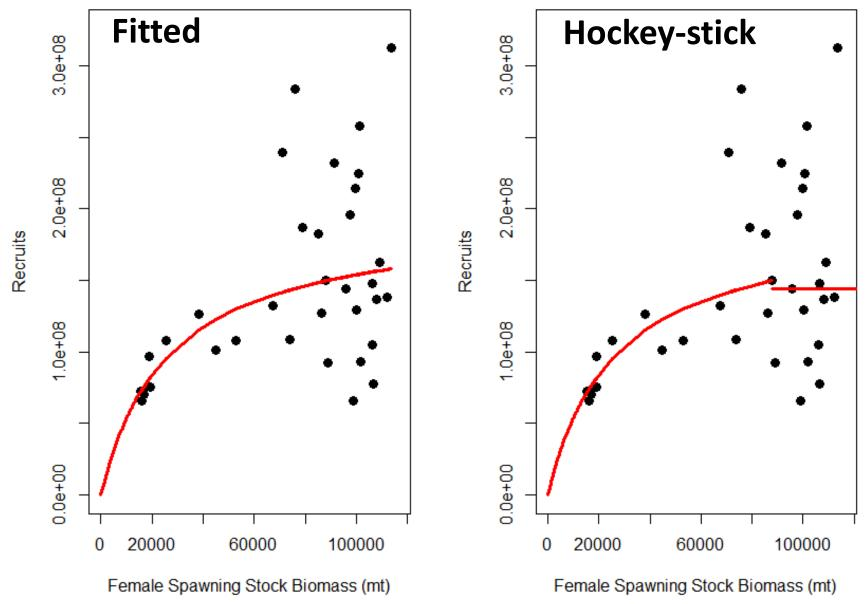


- BRPs recalculated during 2018 assessment:
  - Sex ratio information remains the same
  - Natural mortality remains the same
  - Maturity information was updated
  - New SCA model results
  - Updated mean weights at age
  - Hockey-stick Beverton-Holt stock recruitment model



#### **Stock Recruitment Curve**





### SAW/SARC 66 Updated Striped Bass BRPs

TIC	STATE	SM	
ATLA	5	SUPAINE	
FIS		NO	
FISHERIE	s cor	MM15510×	

Reference Point Definitions			
	Female SSB (MT)	F	
Threshold	Estimate of 1995 female SSB	F projected to achieve SSB Threshold	
Target	125% SSB Threshold	F projected to achieve SSB target	

Reference Point Values				
Reference Point	Addendum IV, 2014	SARC 66, 2018		
SSB <sub>Threshold</sub>	57,626	91,436		
SSB <sub>Target</sub>	72,032	114,295		
<b>F</b> <sub>Threshold</sub>	0.22	0.240		
<b>F</b> <sub>target</sub>	0.18	0.197		

# **Stock Status**



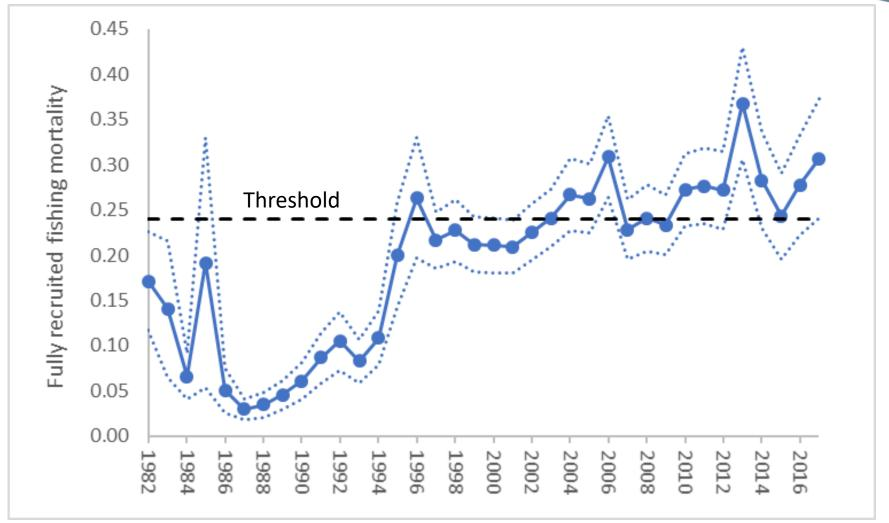
Threshold definition	SSB ref (SE)	2017 SSB (SE)	Overfished Probability p(SSB <sub>2017</sub> < SSB <sub>ref</sub> )
SSB 1993	75,906 (5,025)	68,476	84%
SSB 1995	91,436 (5,499)	(7,630)	100%

Threshold definition	F ref (CV)	2017 F (SE)	Overfishing Probability p(F <sub>2017</sub> > F <sub>ref</sub> )
SSB 1993	0.278 (0.077)	0.307	76%
SSB 1995	0.240 (0.087)	(0.034)	95%



# Fishing Mortality (±95% CI)

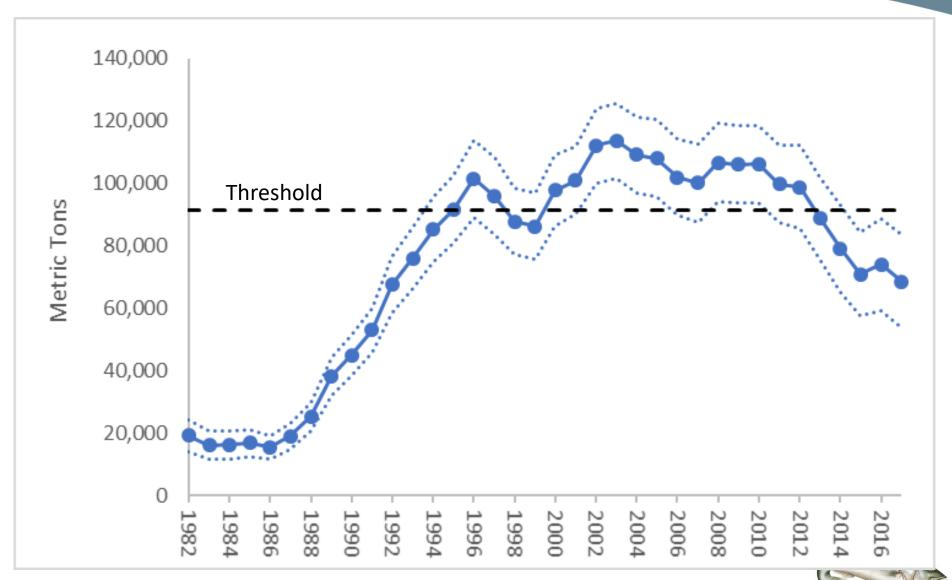






### Female Spawning Stock Biomass (±95% CI) 🛭







# **Projections**

## Methods



- Examined 4 scenarios:
  - Constant 2017 catch: 7.1 million fish takenin 2018 2023
  - -Constant  $F = F_{2017} = 0.307$  for 2018-2022
  - -Constant  $F = F_{1993 SSB threshold} = 0.278 for 2018$ 
    - -2023
  - -Constant  $F = F_{1995 \text{ SSB threshold}} = 0.240 \text{ for } 2018$ 
    - -2023

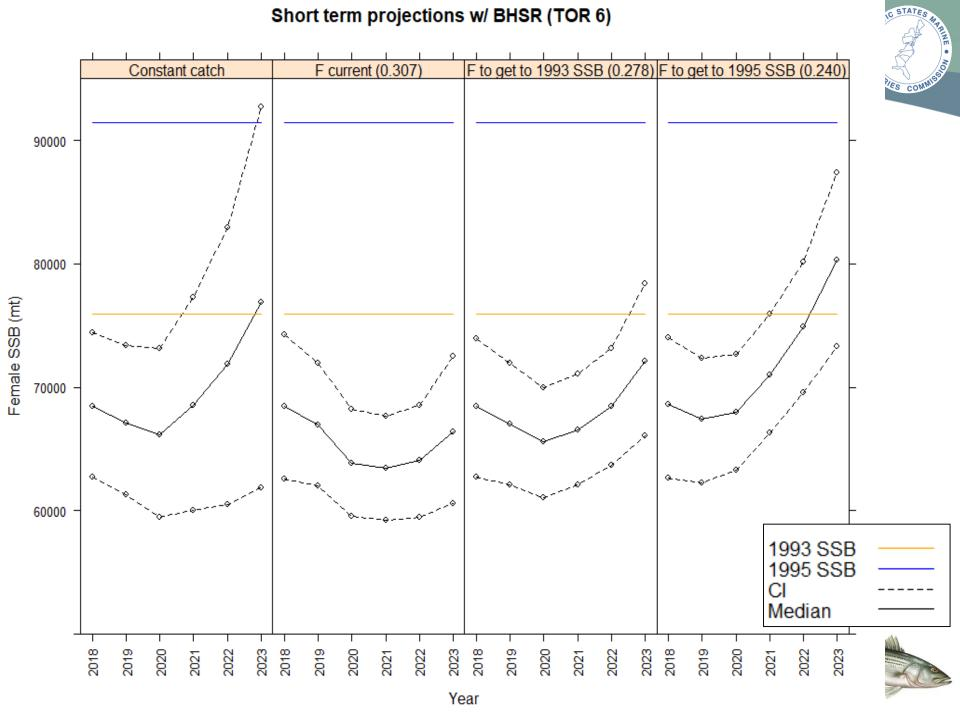


## Methods



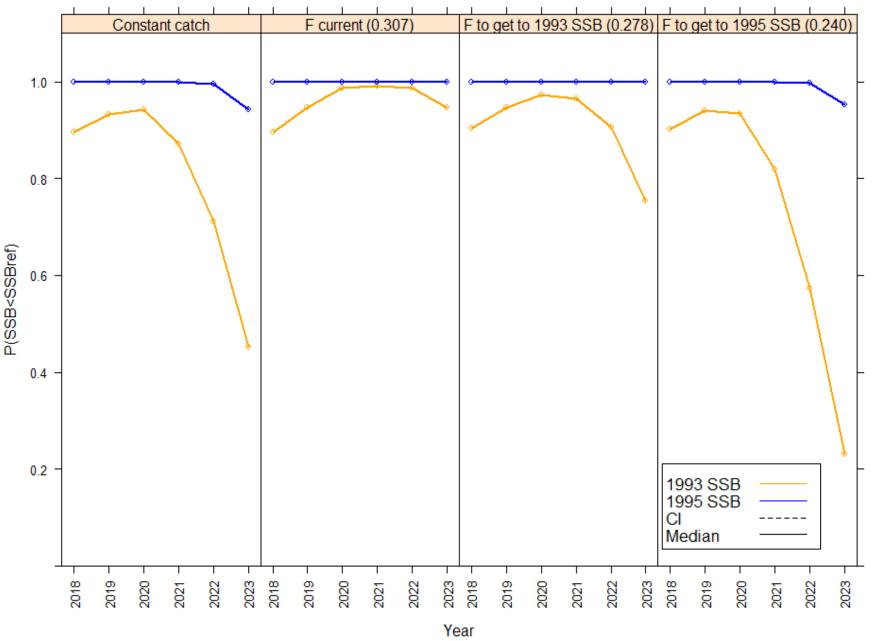
- Projected 2017 abundance forward through 2023
- Used 2017 selectivity pattern & weights for 2017, avg 2013-2017 for 2018-2023
- Starting abundance in 2017 resampled 2,000 times
- Recruitment (2018-2023) from hockey-stick BHSR





## Probability projected SSB < SSB ref pt (assume BHSR)







# **Questions?**



Report to the ASMFC Atlantic Striped Bass Board - February 6, 2019

## Maryland's Conservation Equivalency Effectiveness Report



ASMFC Atlantic Striped Bass Board Crystal City, Virginia

February 6, 2019



Report to the ASMFC Atlantic Striped Bass Board - February 6, 2019

# MD's CE Proposal – February 2018

"Move to approve Option B, in Maryland's conservation equivalency proposal for its summer/fall recreational striped bass fishery in the Chesapeake Bay. Season, May 16 to December 15. Size and bag, 2 fish at 19 inch minimum, with only 1 fish allowed greater than 28 inches. Non-offset circle hooks required when fishing with bait, non-artificial lures. Additionally, Maryland will collect enforcement, compliance and other relevant information during 2018, and will report back to the Board with a conservation equivalency effectiveness review in February, 2019."

#### **Presentation will cover:**

- •Current Maryland Gear Regulations (Chesapeake Bay Only)
  - Outreach and Education Efforts
    - Enforcement and Compliance
  - Updated Analysis Original Proposal



Report to the ASMFC Atlantic Striped Bass Board - February 6, 2019

## **Current Gear Regulations**

When chumming or live-lining, a person recreationally angling in the Chesapeake Bay and its tidal tributaries during the periods May 16, 2018 through December 15, 2018 and May 16, 2019 through December 15, 2019 *shall only use a circle hook*.



A circle hook is defined as: a <u>non-offset</u> hook with the point turned perpendicularly back to the shank.





Report to the ASMFC Atlantic Striped Bass Board - February 6, 2019

## **Current Gear Regulations**

(Bait Fishing...but NOT Chumming or Live-Lining)...when using fish, crabs, or worms as bait, or processed bait, a person recreationally angling in the Chesapeake Bay and its tidal tributaries during the periods May 16, 2018 through December 15, 2018 and May 16, 2019 through December 15, 2019 *shall only use a: (a) Circle hook; or (b) "J" hook.* 

#### **Circle Hook**



**Treble Hook** 



#### J Hook





Report to the ASMFC Atlantic Striped Bass Board - February 6, 2019

#### Outreach and Education







- Industry Seminars
- Facebook & Twitter
  - Radio Interviews













Report to the ASMFC Atlantic Striped Bass Board - February 6, 2019

## **Enforcement and Compliance**



Saturation patrols conducted over the summer resulted in compliance with circle hook use at nearly 100%

Field officers reported high compliance

872 Anglers provided answers to a Circle Hook Questionnaire

- 400 were not chumming, live-lining or using bait
- Chummers had a 94% compliance rate
- Live-Liners had a 97% compliance rate
- Others using baited hook...30% were using circle hooks





Report to the ASMFC Atlantic Striped Bass Board - February 6, 2019

# **Updated Analysis**

	Original Analysis		Updated Analysis			
Wave	Artificials	Bait	Artificials	Bait	Proportion Bait Anglers Using Circle Hooks	
3	0.42	0.58	0.41	0.59	0.49	
4	0.25	0.75	0.39	0.61	0.26	
5	0.50	0.50	0.56	0.44	0.63	
6	0.75	0.25	0.70	0.30	0.32	

- For Artificial v Bait use by wave our original assumptions were close
- The proportion of bait anglers using circle hooks was a bit different from our original assumption of 100%
- Our regulations allowed J-Hooks when bait fishing



Report to the ASMFC Atlantic Striped Bass Board - February 6, 2019

# **Updated Analysis**

	Proportion Change in Dead Discards	Proportion Change in Harvest	Proportion Change in Total Removals
Original Proposal	-0.28 (-0.31 to -0.24)	0.21 (0.11 to 0.37)	0.00 (-0.08 to 0.07)
Updated Analysis	-0.12 (-0.14 to -0.10)	0.21 (0.11 to 0.38)	0.06 (-0.01 to 0.13)

- We updated the assumptions in our original analysis (CE Proposal 2018)
- Results indicate that our updated proportional change in total removals falls within the range of our original proposal.




Report to the ASMFC Atlantic Striped Bass Board – February 6, 2019

# Questions?





# Changes to Virginia's Striped Bass Monitoring and Tagging Programs – Technical Committee Report



Atlantic Striped Bass Management Board February 6, 2019

# Overview



- Background
- Rationale for Program Changes
- 2018 Changes to Virginia Programs
- Technical Committee (TC) Review and Comments



# Background – VA Programs



- Started in 1992
- Primarily conducted on Rappahannock River using comm. pound nets
- Supplemented with fyke net and/or gill net samples from James and York Rivers during certain periods
- Only long term consistent sampling from Rappahannock pound nets

# Background – VA Programs



- Rationale for program changes:
  - VA pound net data previously used as abundance index in assessment, dropped from benchmark stock assessment in 2018
  - Recent staffing changes in VA
  - —Funding reductions in VA



# 2018 Changes to VA Programs



- Changes implemented in 2018:
  - Pound net sampling replaced with multipanel anchor gill net sampling
  - -Tagging conducted through electrofishing
  - Sampling and tagging in both the James and Rappahannock Rivers
  - Both programs successful in 2018 in terms of establishing protocols and number of specimens sampled and tagged



# **TC Review and Comments**



- Amend. 6 requires all spawning stock survey changes to be reviewed and approved by the TC
- TC reviewed changes via conference call on 1/10/19
- TC unanimously approved the program changes



# **TC Review and Comments**



 Reducing the soak time may reduce unnecessarily high sample sizes and gear saturation

- The program only samples the Rappahannock and James Rivers, not the York, so it is missing information on one of the spawning grounds
  - → The FMP only specifies the Rappahannock and James Rivers



## **TC Review and Comments**



 Monitoring program requirements listed in the FMP may not support future data and assessment needs

 Recommend the Board consider changes to the FMP to update and improve those requirements in consultation with the TC





# Questions???

